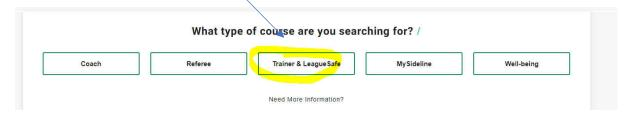
## **League First Aid & Level 1 Sport Trainer**

- 1. Go to Play Rugby League Site https://www.playrugbyleague.com/
- 2. Click on 'Learn Tab'



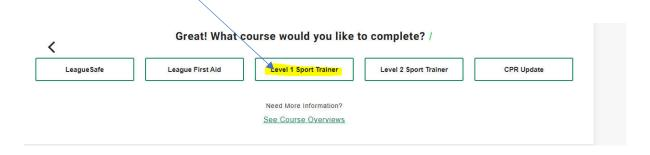
3. Select 'Trainer'



4. Select 'Renew your Accreditation'.



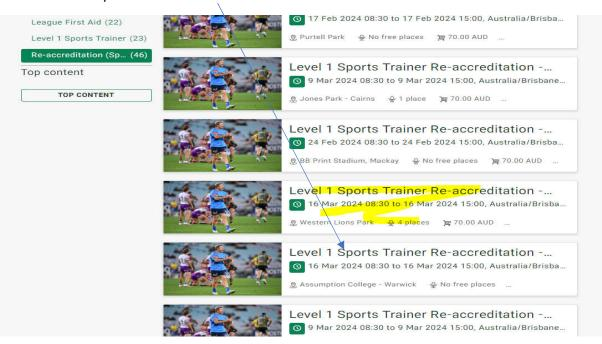
5. Select which course



6. Select the State



7. Select any Townsville Course



## 8. Select ONLINE RE-Accreditation

## Level 1 Sports Trainer Re-accreditation - Townsville



- 9. Complete your details Upload your current First Aid & CPR Certificate
- 10. You will then receive communication on 'how to enrol for the online NRL Re-Accred Course
- 11. The course will be around \$20 \$40. They will send you the link to complete your Re-Accred.
- 12. Email your invoice along with your bank account details to centralsasarlfctreasurer@gmail.com and the course fee will be reimubrsed

9	Which do you need to re-accredit? *
	inition do you need to re-addreuit:
-	What is the symbol date on voicetifft-2 *
	What is the expiry date on your certificate? *
1	First Name *
1	Surname *
	Date of Birth (DD/MM/YYYY) *
I	Email *
ĺ	-IIIGII
(	Contact Number *
24	All. A to Warm I are Attended
Em	ail *
Col	ntact Number *
Wh	at is Your Location *
	~
Clu	b/Organisation *
In	oad Provide First Aid Certificate *
	ase upload a current copy of your HLTAID011 - Provide I
	certificate
	noose Files No file chosen
In	oad CPR Certificate

SUBMIT